
Onset and Rime Circles

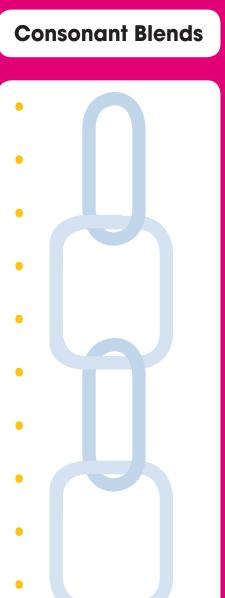
Lay the **yellow** ate circle on top ank 百 of the blue circle. Place a dke paper clip in the 0/00 center and hold in place with a ain 100 pencil. Spin both of the spinners. ail Say the word eoi one aloud. Does it 0/e make sense? Is ap! it a real word? Then spin again. aul LIS TOS STATE CHES oat ose 16 ph IJ th dr qu CL pl Wt


Rime

Rime: _____

Give some students consonants, others blends and the rest digraphs. Choose one word family rime and ask students if their onset makes a real word. Record all real words in the appropriate column.



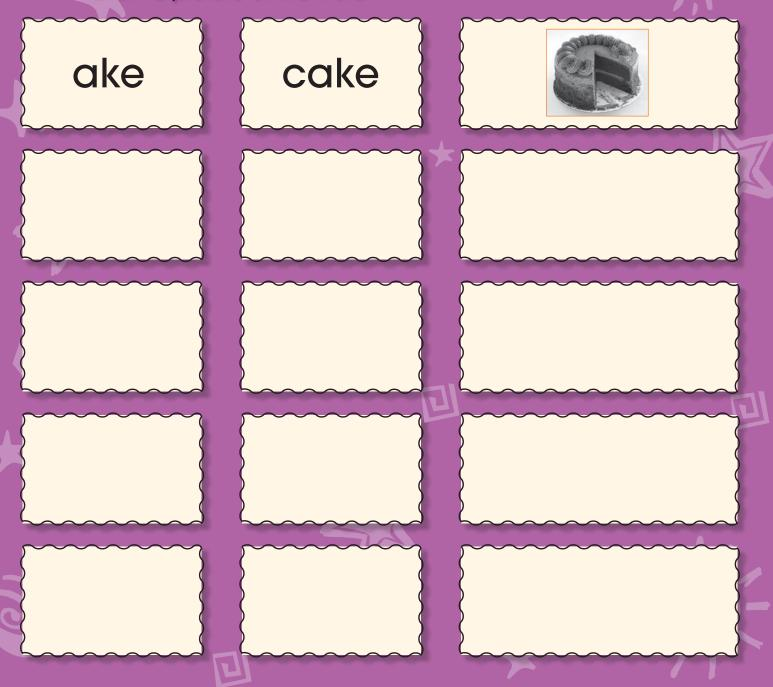




Words We Know

Words we know can help us to read and write other words.

- Choose four rimes and write them in the boxes
- Think of a word that you know that has the rime
- Draw a picture of the word



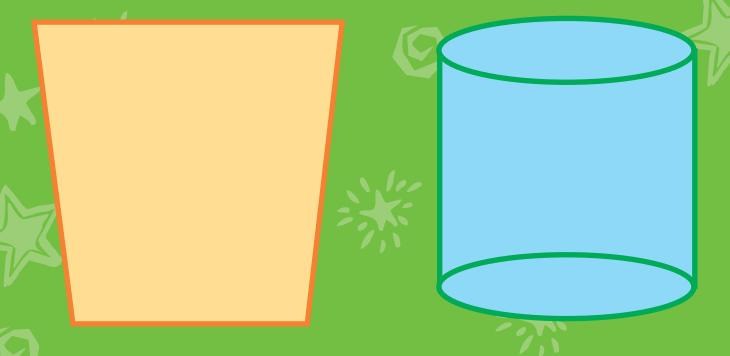
Fun in the Sun

- · Choose a word family.
- Print the word family rime inside the circle
- Add an onset to the rime to make real words.
- Write the real word in a ray to create a Word Family Sun.

Read the sun.

Word Family Sort

- 1. Give student's two lists of words.
- 2. Sort the words by family.
- 3. Put all the words in one family in one shape.
- 4. Put the words of the other family in the other shape.



Choose two words from each group. Write a sentence for each word.


1. _____

2. _____

3. _____

4.

What Sound Do You Hear?



- Say the word.
- Put it in the column under the sound you hear.
- Underline the rime.

Long a	Long e	Long i	Long o	Long u	
c <u>ake</u>					l
					ı