Contents

TEACHER GUIDE \sim

• Assessment Rubric	4
How Is Our Literature Kit [™] Organized?	5
• Graphic Organizers	6
Bloom's Taxonomy for Reading Comprehension	7
Teaching Strategies	7
• Summary of the Story	8
• Vocabulary	



STUDENT HANDOUTS

Spotlight on Jerry Spinelli	10
 Chapter Questions 	
Chapters 1 – 4	11
Chapters 5 –7	14
Chapters 8 – 9	
Chapters 10 – 11	
Chapters 12 – 14	
Chapters 15 – 17	
Chapters 18 – 20	
Chapters 21 – 23	
Chapters 24 – 26	
Chapters 27 – 30	
• Writing Tasks	42
• Word Search	45
Comprehension Quiz	46
EXY EASY MARKING [™] ANSWER KEY	48
GRAPHIC ORGANIZERS	53

✓ 6 BONUS Activity Pages! Additional worksheets for your students

- Go to our website: www.classroomcompletepress.com/bonus
- Enter item CC2511 or Loser
- Enter pass code CC2511D for Activity Pages











Jerry Spinelli

Jerry Spinelli was born in Norristown, Pennsylvania. He attended Gettysburg College and John Hopkins University.

n 1991 he won the Newbery Award for his novel, Maniac McGee and in 1998 Wringer was named a **Newbery Honor Book.**

He and his wife, Eileen have six children and several grandchildren. Eileen Spinelli is Jerry's favorite author.

Jerry Spinelli's novels reflect the power of childhood memories and powerfully affect his work: "Isn't it a magical, wonderful thing" that our childhoods are not irretrievably lost to us, like the juice squeezed foreve from an orange, and that without movin so much as an eyelash we can call b Buddy Brathwaite's bare, rat-proof feet, a Ginny Sukoloski's dungaree nippi g duck, or Joey Lapella's green

Did You Know?

- The first 4 books that Jerry had written were never published.
- Jerry always has chick peas in his pocket, in case he wants a snack.
- Jerry's first book for children was published when he was 41 years old.

© CLASSROOM COMPLETE

10

Loser CC2511

NAME: _ 🚺 Before You Read **Chapters Twelve to Fourteen** Part A Answer the questions in complete sentences. 1. Being a mailman is an interesting job. If you have the opportu ask a mail carrier what they find most interesting about their occupation. Think of two things about this occupation that would make it rewarding. What would there be about delivering mail that might prove challenging? 2. Vocabulary Choose a word from the list to complete each definition. descending convalescing critical distinct contrary urgent immense solitary reassures coarse 1. A person who is alone 2. A voice which is very plain and clear is ______. A surface that is rough to the touch is ______. 3. Something that is important is 4. Someone going down is said to be _____ 5. A person recovering from an illness is said to be 6. Something that is very large is said to be _____ 7. A person who is disagreeable is said to be _____. 8. A teacher who is constantly finding fault is ______. 9. **10.** A person who gives confidence to someone that person. 24

After You Read 🗭 NAME: ____ **Chapters Twelve to Fourteen** Part A Put a check mark (\checkmark) next to the answer that is most correct. Zinkoff's dad said that delivering mail in a storm wa 1. $\bigcap \mathbf{A}$ a piece of cake **B** easy as pie **C** great fun



Loser CC2511


Answer the questions in complete sentences.

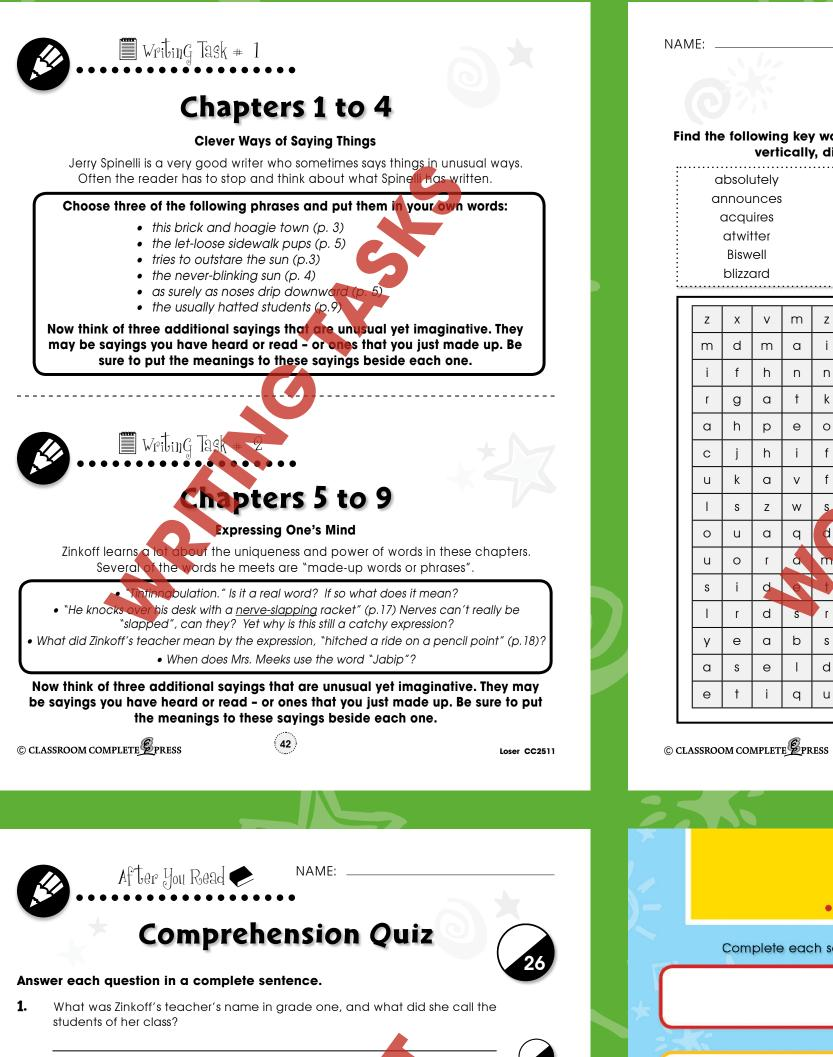
© CLASSROOM COMPLETE

What things does Zinkoff's father suggest they do on their lunch break? 1.

Besides bad weather, list two other things Mr Zinkoff suggested a mailman had to 2. worry about?

 \bigcirc **D** quite a chore





2.

Describe the hat that Zinkoff wore on the first day of

45 © CLASSROOM COMPLETE Loser CC2511 **Story Map** Complete each section with information from the novel, The Loser. SETTING CHARACTERS Major: Minor:

Word Search

etiquette

haphazard

impressed

intends

jabip

mailman

е

m

а

а

f

р

а

0

t

а

n

n

е

0

b

u

f

u

d

t

S

1

r

r

t

V

е

0

0

е

absolutely

announces

acquires

atwitter

Biswell

blizzard

Х

d

f

g

h

j

k

S

u

0

i

r

е

S

t

V

m

h

а

р

h

а

Ζ

а

r

d

d

а

е

m

а

n

t

е

i

V

W

a

S

b

q

Ζ

i

n

k

0

f

f

r

S

d

u

Find the following key words from the story. The words are written horizontally, vertically, diagonally and some are even backwards.

medal

miraculously

misinformed

pacifier

Polly

m

S

g

f

k

u

y

V

0

а

Т

k

Х

С

t

i

S

d

n

е

t

n

i

С

р

У

С

С

quil

С

h

i

S

0

t

р

S

С

е

е

Ζ

g

е

n

е

r

q

i

t

r

е

After You Read 🌪

.

random

erious

soccer

Vietnam

Zinkoff

i

m

р

r

е

S

S

е

d

0

r

S

b

S

n

а

t

W

i

t

t

е

r

L

Ι

е

W

S

i

b

b

d

r

а

Ζ

Ζ

i

Т

b

i

е

i

V

n

b

а

m

е

d

а

е

r

t

С

С

u

С

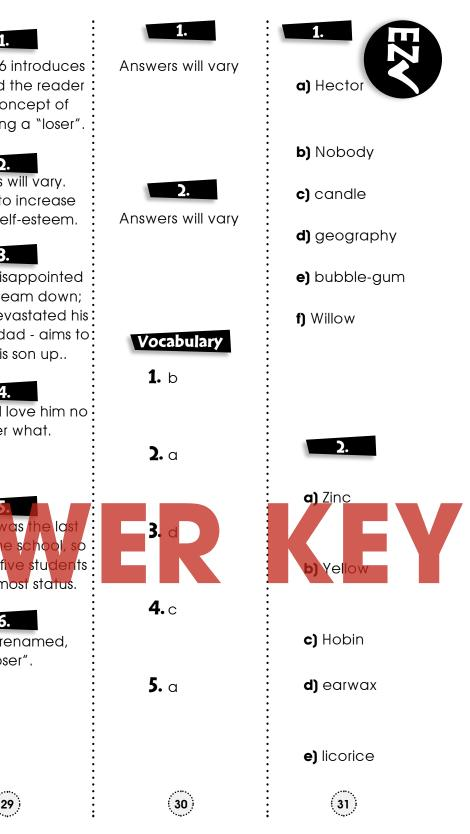
i

V



2	Af-	ter You Read 🌪 NAME:	*	
Cł	• • • •	oters Fifteen to Seventeen		
Part A				
1. Circle		f the statement is TRUE or () if it is FALSE.	a) TRUE	Cho Zink
т	F	 a) The author refers to little-kid eyes as scoopers and big-kid eyes as <i>picky</i>. 	b) FALSE	to Zink
т	F	 Field Day for the little kids (grades 1 – 3) was all about races. 	c) TRUE	/ Pe Zin
т	F	c) Mr. Yalowitz referred to the other grade four class and their teacher as measles.	d) true	Zinl
т	F	• • • • • • • • • • • • • • • • • • •	e) FALSE	he Hob
Т	F	 e) Thanks to his efforts during Field Day, Zinkoff's reputation was greatly enhanced in the eyes of his classmates. 		tear c His c
Numbe chapte	rs	events from 1 to 6 in the order they occurred in the koff gets a bike which he calls Clinker One	2. a) 5 b) 3	Gr gra the ho
	b) Zin	koff's dad takes him for a ride in Clunker Six.	c) 1	
	-	koff is placed in seat number one at the front of the assroom by Mr. Yalowitz.	d) 6	Н
	d) Zin	koff meets Claudia, the little girl on a leash.	e) 2	•
	e) At	the Field Day, Zinkoff ends up on the Purples.	f) 4	•
	f) Zin	koff begins grade five and is renamed.	28	
ASSROOM CC	OMPLETI	PRESS Loser CC2511		







- **RSL.5.1** Quote accurately from a text when explaining what the text says explicitly and when drawing inferences from the text.
- **RSL.5.2** Determine a theme of a story, drama, or poem from details in the text, including how characters in a story or drama respond to challenges or how the speaker in a poem reflects upon a topic; summarize the text.
- **RSL.5.3** Compare and contrast two or more characters, settings, or events in a story or drama, drawing on specific details in the text.
- **RSL.5.4** Determine the meaning of words and phrases as they are used in a text, including figurative language such as metaphors and similes.
- **RSL.5.5** Explain how a series of chapters, scenes, or stanzas fits together to provide the overall structure of a particular story, drama, or poem.
- **RSL.5.6** Describe how a narrator or speaker point of view influences how events are described.
- **RSL.5.9** Compare and contrast stories in the same genre on their approaches to similar themes and topics.
- **RSL.5.10** By the end of the year read and comprehend literature, including stories, dramas, and poetry, at the high end of the grades 425 text complexity band independently and proficiently.
- **RSL.6.1** Cite textual evidence to support analysis of what the text says explicitly as well as inferences drawn from the text.
- **RSL.6.2** Determine a theme or central idea of a text and how it is conveyed through particular details; provide a summary of the text distinct from personal opinions or judgments.
- **RSL.6.3** Describe how a particular story s or drama plot unfolds in a series of episodes as well as how the characters respond or change as the plot moves toward a resolution.
- **RSL.6.4** Determine the meaning of words and phrases as they are used in a text, including figurative and connotative meanings; analyze the impact of a specific word choice on meaning and tone.
- **RSL.6.5** Analyze how a particular sentence, chapter, scene, or stanza fits into the overall structure of a text and contributes to the development of the theme, setting, or plot.
- **RSL.6.6** Explain how an author develops the point of view of the narrator or speaker in a text.
- **RSL.6.10** By the end of the year read and comprehend literature, including stories, dramas, and poems, in the grades 628 text complexity band proficiently, with scaffolding as needed at the high end of the range.
- **RSFS.5.3** Know and apply grade-level phonics and word analysis skills in decoding words. **A)** Use combined knowledge of all letter-sound correspondences, syllabication patterns, and morphology to read accurately unfamiliar multisyllabic words in context and out of context.
- **RSFS.5.4** Read with sufficient accuracy and fluency to support comprehension. **A)** Read grade-level text with purpose and understanding. **B)** Read grade-level prose and poetry orally with accuracy, appropriate rate, and expression on successive readings. **C)** Use context to confirm or self-correct word recognition and understanding, rereading as necessary.
- WS.5.1 Write opinion pieces on topics or texts, supporting a point of view with reasons and information. A) Introduce a topic or text clearly, state an opinion, and create an organizational structure in which ideas are logically grouped to support the writer purpose. B) Provide logically ordered reasons that are supported by facts and details. C) Link opinion and reasons using words, phrases, and clauses. D) Provide a concluding statement or section related to the opinion presented.
- WS.5.2 Write informative/explanatory texts to examine a topic and convey ideas and information clearly. A) Introduce a topic clearly, provide a general observation and focus, and group related information logically; include formatting, illustrations, and multimedia when useful to aiding comprehension.
 B) Develop the topic with facts, definitions, concrete details, quotations, or other information and examples related to the topic. C) Link ideas within and across categories of information using words, phrases, and clauses. D) Use precise language and domain-specific vocabulary to inform about or explain the topic. E) Provide a concluding statement or section related to the information or explanation presented.
- WS.5.3 Write narratives to develop real or imagined experiences or events using effective technique, descriptive details, and clear event sequences. Orient the reader by establishing a situation and introducing a narrator and/or characters; organize an event sequence that unfolds naturally. B) Use narrative techniques, such as dialogue, description, and pacing, to develop experiences and events or show the responses of characters to situations. C) Use a variety of transitional words, phrases, and clauses to manage the sequence of events. D) Use concrete words and phrases and sensory details to convey experiences and events precisely. E) Provide a conclusion that follows from the narrated experiences or events.
- **WS.5.4** Produce clear and coherent writing in which the development and organization are appropriate to task, purpose, and audience.
- WS.5.7 Conduct short research projects that use several sources to build knowledge through investigation of different aspects of a topic.
- WS.5.8 Recall relevant information from experiences or gather relevant information from print and digital sources; summarize or paraphrase information in notes and finished work, and provide a list of sources.
- **WS.5.9** Recall relevant information from experiences or gather relevant information from print and digital sources; summarize or paraphrase information in notes and finished work, and provide a list of sources.
- **WS.6.1** Write arguments to support claims with clear reasons and relevant evidence. **A)** Introduce claim(s) and organize the reasons and evidence clearly. • B) Support claim(s) with clear reasons and relevant evidence, using credible sources and demonstrating an understanding of the topic or text. C) Use words, phrases, and clauses to clarify the relationships among claim(s) and reasons. D) Establish and maintain a formal style. E) Provide a concluding statement or section that follows from the argument presented. **WS.6.2** Write informative/explanatory texts to examine a topic and convey ideas, concepts, and information through the selection, organization, and analysis of • relevant content. A) Introduce a topic; organize ideas, concepts, and information, using strategies such as definition, classification, comparison/contrast, and cause/effect; include formatting, graphics, and multimedia when useful to aiding comprehension. B) Develop the topic with relevant facts, definitions, concrete details, quotations, or other information and examples. C) Use appropriate transitions to clarify the relationships among ideas and concepts. D) Use precise language and domain-specific vocabulary to inform about or explain the topic. E) Establish and maintain a formal style. F) Provide a concluding statement or section that follows from the information or explanation presented. WS.6.3 Write narratives to develop real or imagined experiences or events using effective technique, relevant descriptive details, and well-structured event • sequences. A) Engage and orient the reader by establishing a context and introducing a narrator and/or characters; organize an event sequence that unfolds naturally and logically. B) Use narrative techniques, such as dialogue, pacing, and description, to develop experiences, events, and/or characters. C) Use a variety of transition words, phrases, and clauses to convey sequence and signal shifts from one time frame or setting to another. D) Use precise words and phrases, relevant descriptive details, and sensory language to convey experiences and events. E) Provide a conclusion that follows from the narrated experiences or events.
- **WS.6.4** Produce clear and coherent writing in which the development, organization, and style are appropriate to task, purpose, and audience.
- WS.6.7 Conduct short research projects to answer a question, drawing on several sources and refocusing the inquiry when appropriate.
- **WS.6.8** Gather relevant information from multiple print and digital sources; assess the credibility of each source; and quote or paraphrase the data and conclusions of others while avoiding plagiarism and providing basic bibliographic information for sources.
- WS.6.9 Draw evidence from literary or informational texts to support analysis, reflection, and research. A) Apply grade 6 Reading standards to literature.
 B) Apply grade 6 Reading standards to literary nonfiction.

©Classroom Complete Press

Domain Targets - Common Core State Standards for Language Arts

CC2511