

TEACHER GUIDE

• Assessment Rubric	5
• How Is Our Resource Organized?	6
Bloom's Taxonomy for Reading Comprehension	7
• Vocabulary	7-8



STUDENT HANDOUTS

Persian Gulf War (1990 – 1991)

 Reading Comprehension 	
1. Iraq, Oil and the Middle East	9
2. Life in Iraq 1	4
3. Saddam Hussein 1	9
4. Invasion of Kuwait 2	23
5. The War Begins 2	28
6. The Ground War 3	32
7. Victory 3	3 6
8. Aftermath 4	10
• Hands-on Activities 4	14
• Crossword 4	18
• Word Search 4	19

Iraq War (2003 – 2010)

• Reading Comprehension

1. Iraq – Desert, Oil and Saddam Hussein	52
2. The Persian Gulf War	57
3. World Terrorism	62





Gulf Wars Big Book CC5510



4. Last Moves	67
5. Operation Iraqi Freedom	71
6. The Fall of Baghdad	75
7. Aftermath	79
8. A Soldier's Story	83
• Hands-on Activities	87
• Crossword	91
• Word Search	92
Comprehension Quiz	93



EASY MARKING [™] ANSWER KEY	95
MINI POSTERS	105


✓ 6 BONUS Activity Pages! Additional worksheets for your students

- Go to our website: www.classroomcompletepress.com/bonus
- Enter item CC5508
- Enter pass code 5508D



✓ 6 BONUS Activity Pages! Additional worksheets for your students

- Go to our website: www.classroomcompletepress.com/bonus
- Enter item CC5509
- Enter pass code 5509D

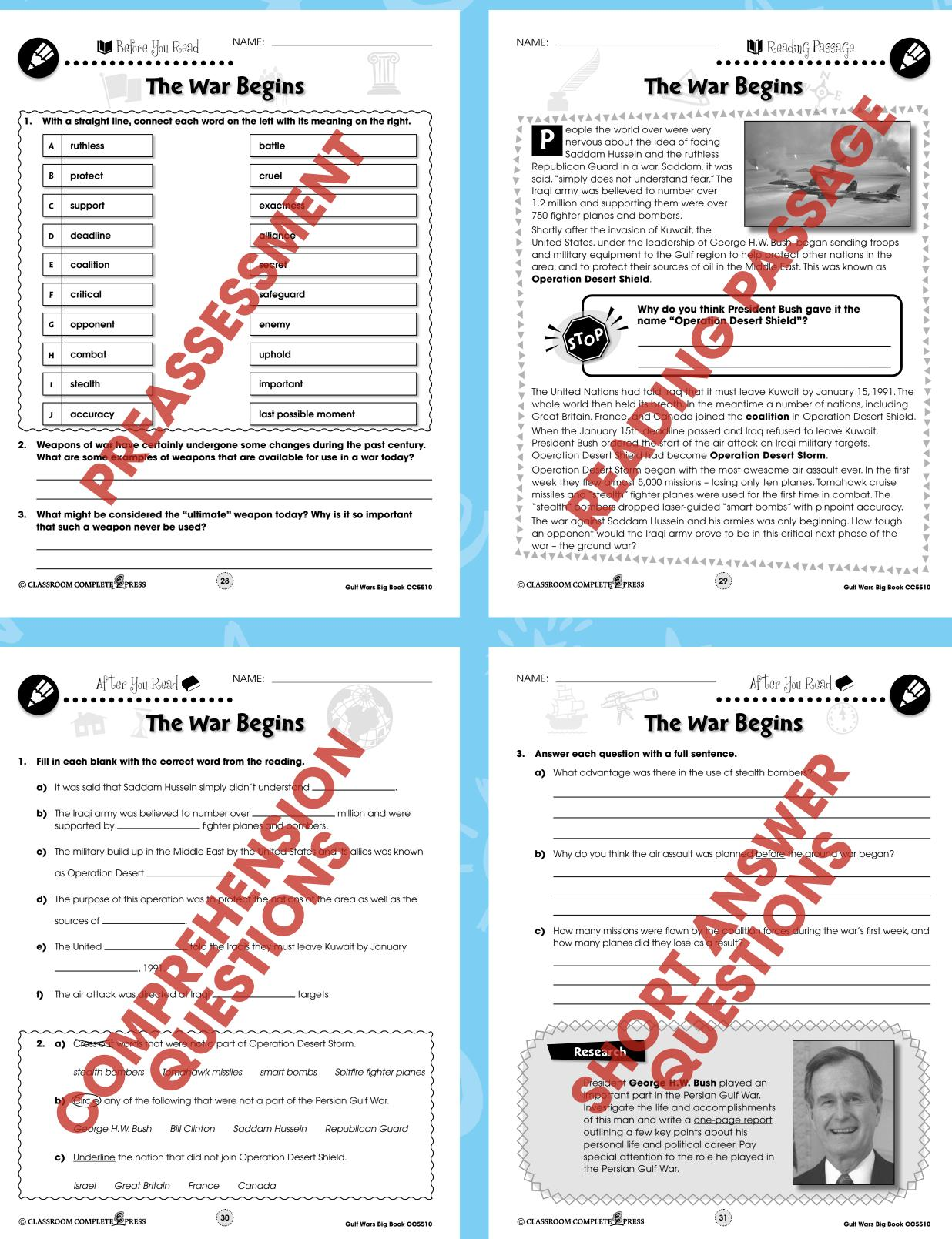






Gulf Wars Big Book CC5510

FREE!





Hands-On Activity # 4

Artistic Flair

or this hands-on activity you have a **menu of options**. Choose J one of the menu items below:

A. A Comic Strip

This activity is especially for students with an artistic flair or who love comic books! Your topic can be the Iraq War in general, or you may choose to focus on one aspect of it (i.e. the life of Saddam Hussein). The first step is to decide on the length of your comic strip (6 to 12 frames is suggested). Next consider what events you will include. A quick sketch of the comic strip should first be drawn in a storyboard format before a final, good copy is attempted. The strip should include a title, dialog and color. It should be neat and imaginative.

B. A Detailed Picture or Diorama

Do either a detailed picture or a diorama of some aspect of the Iraq War. Possible subjects *might* include an oil well; Saddam Hussein's palace or military bunker in Baghdad; a weapon of war; one of the coalition military personnel in uniform.

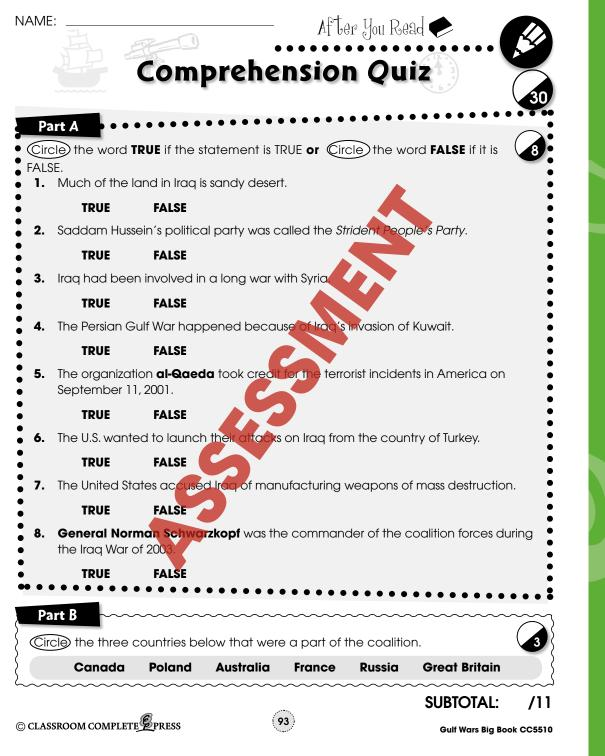
C. Adding to Your Poem

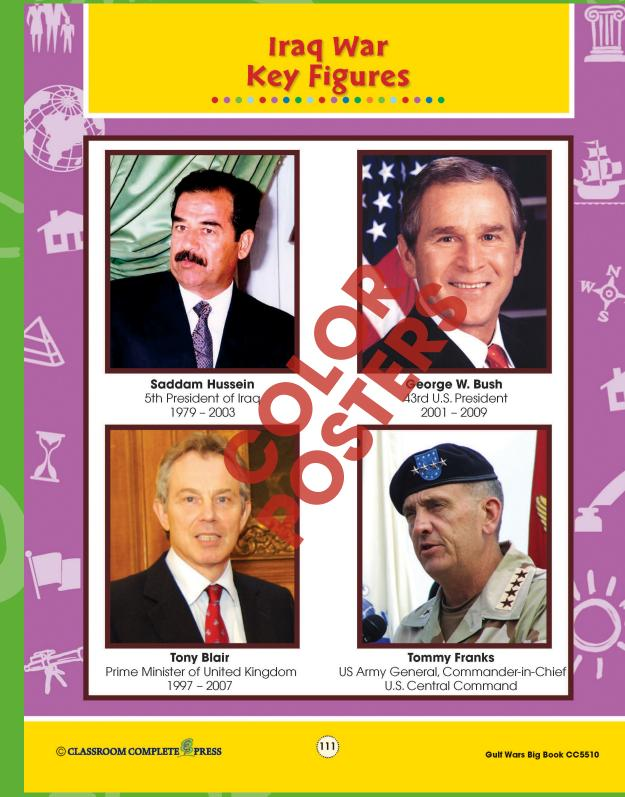
If you completed the previous activity (Hands-On Activity 3) you now have an opportunity to add to the overall effect of the poem and its presentation. Supplement the poem's presentation with a picture or other suitable visual tools which capture the poem's theme. The final product should be suitable for posting on a classroom or school bulletin board.

90

© CLASSROOM COMPLETE

Gulf Wars Big Book CC5510






After You Read 🏓 **Word Search**

Find all THIRTY words in the Word Search. Words are written horizontally, vertically, diagonally, and some even backwards.

NAME:

•••••						• • • • • • • • • • • • • • • • • • • •
÷	ambition	Bush	destruction	Kurds	motivate	sniper
÷	asset	civilization	ethnic	Kuwait	persecute	stockpiles
÷	Baghdad	coalition	guerrilla	manufacture	Poland	suspicious
÷	Blair	contend	Hussein	minority	reserves	Turkey
:	Britain	cultivation	Iraq	Moslem	Saddam	unpredictable
•••						



© CLASSROOM COMPLETE

Gulf Wars Big Book CC5510

