



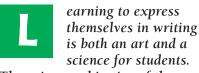


## **Teacher Guide**

Our resource has been created for ease of use by both **TEACHERS** and **STUDENTS** alike.



#### Introduction



The primary objective of these "How to" composition guides is to teach the process or science of writing. The author has taken care throughout this study guide



to emphasize the concept that writing anything from a short paragraph to a long research report should be done by using the steps of prewriting, drafting, revising, proofreading, and publishing which make up the writing process.

The "Writing Watch Dog" emphasizes important concepthroughout the book. Readily available definitions of terms as well as many opportunities to a rectice to rest. Us being taught make this book user-friently and easy to understand. In addition, the objectives seed whis work are structured using Blom's Taxonomy of Learning to ensure educational appropriate the second seco

### How Is Our Resource Organized?

#### **STUDENT HANDOUTS**

**Reading passages** and **activities** (*in the form of reproducible worksheets*) make up the majority of our resource. The reading passages present important grade-appropriate information and concepts related to the topic. Embedded in each passage are one or more questions that ensure students understand what they have read.

For each reading passage there are **BEFORE YOU READ** activities and **AFTER YOU READ** activities.

- The BEFORE YOU READ activities prepare students for reading by setting a purpose for reading. They stimulate background knowledge and experience, and guide students to make connections between what they know and what they will learn. Important concepts and vocabulary from the chapters are also presented.
- The AFTER YOU READ activities check students' comprehension of the concepts presented in the reading

passage and extend their learning. Students are asked to give thoughtful consideration of the reading passage through creative and evaluative short-answer questions, research, and extension activities.

Writing Tasks are included to further develop students' thinking skills and understanding of the concepts. The **Assessment Rubric** (*page 4*) is a useful tool for evaluating students' responses to many of the activities in our resource. The **Comprehen in Quiz** (*page 48*) can be used for either a follow up review or assessment at the completion of the unit.

#### PICTURE & VES

This resource contains three can types of pages, each with a different purpose and see. A **Picture Cue** at the top of each rage shows, a glance, what the page is for.

#### Teacher Guide

Information and tools for the teacher



#### **Student Handout**

• Reproducible worksheets and activities




#### Easy Marking<sup>™</sup> Answer Key

Answers for student activities

#### EASY MARKING™ ANSWER KEY

Marking students' worksheets is fast and easy with this **Answer Key**. Answers are listed in columns – just line up the column with its corresponding worksheet, as shown, and see how every question matches up with its answer!

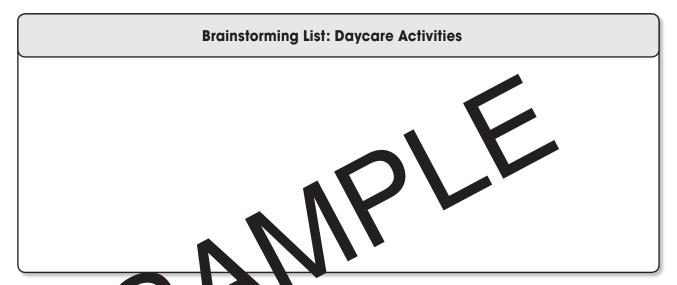






# Prewriting Practice

1. You and a friend have started a childcare business. You plan to take care of your neighbor's children, a boy who is three, and a girl who is five. Use the brainstorming graphic organizer to list some of the activities you will use in your daycare business. Remember that lists do not have to be written in complete sentences.



2. Now compare your bit instorming list of daycare activities with this one written by another tulent:

# 1. dodge ball 2. wading pool 3. sand table 4. dress-up 5. tricycles 6. watercolor painting 7. Legos 8. story time



## Comprehension Quiz

#### Put the letter of the correct term beside its definition: 5 W's Chart an essay scoring guide 1 means "to see again"; the third step in the 2 writing process **Venn Diagram** anyone who reads, sees, or hears a 3 message or composition Cause and Effect Chart a type of graphic organizer used in the 4 prewriting stage that lets the writer think about and list the "Who drafting What, and Why" of a stry or event a graphic organizer to use during the 5 audience drafting writing 6 g circles epresenting Paragraph Sandwich nshos among concepts. It is a good compare and contrast two ideas ings and to organize your thoughts for revision prewriting a graphic organizer used in prewriting that 7 rubric shows the relationship between two events when one of the events is the reason the other occurred proofreading 8 the second step in the writing process ideas of how things should be that may not demon words 9 always hold true something that can always be proven 10 dictionary the best place to check the spelling of a 11 word fact 100 words that may look misspelled even 12 when they are not the fourth step in the writing process 13 opinion

SUBTOTAL: /13



## Causes & Consequences for an Effect

Give 2 causes and 1 consequence for each event.

Event 1: You are late for school	
	happens
because:	
because:	
consequence:	
consequence:	
Event 2: Mom gives you an expect giff	
	happens
	pp one
because:	
THE RESERVE TO SERVE	
because:	
consequence:	
oonsequence.	
consequence:	
consequence.	
This Cause and Effect graphic organizer assists students in seeing the influence that	
certain events or actions have on other events or actions.	