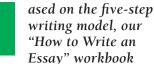


Our resource has been created for ease of use by both **TEACHERS** and **STUDENTS** alike.

Introduction



writing model, our "How to Write an Essay" workbook

is an excellent addition to your classroom composition instruction. We include the complete coverage of the four most common types of essays as well

as presenting a review of grammar and spelling topics. This material will help prepare your students for your state-mandated written composition exams as well as helping them to view writing as an enjoyable means of recording their thoughts, dreams, and goals.

The "Writing Watchdog" emphasizes importa concep throughout the book. Definitions of important and many opportunities to practice the 'tills be taught also make this book <u>use</u>r-frien Leas understand. In addition, ctives are structured using Blom's Taxonom Lean ng to ensure educational appr

How Is Our Resource Organized?

STUDENT HANDOUTS

Reading passages and **activities** (in the form of reproducible worksheets) make up the majority of our resource. The reading passages present important grade-appropriate information and concepts related to the topic. Embedded in each passage are one or more questions that ensure students understand what they have read.

For each reading passage there are **BEFORE YOU READ** activities and AFTER YOU READ activities.

- The BEFORE YOU READ activities prepare students for reading by setting a purpose for reading. They stimulate background knowledge and experience, and guide students to make connections between what they know and what they will learn. Important concepts and vocabulary from the chapters are also presented.
- The AFTER YOU READ activities check students' comprehension of the concepts presented in the reading

passage and extend their learning. Students are asked to give thoughtful consideration of the reading passage through creative and evaluative short-answer questions, research, and extension activities.

Writing Tasks are included to further develop students' thinking skills and understanding of the concepts. The **Assessment Rubric** (*page 4*) is a useful tool for evaluating students' responses to many of the activities in our resource. The **Comprehention Quiz** (page 48) can be used for either a follow ap review or assessment at the completion of the unit

PICTURE UES

ntains thre an types of pages, each with e and se. A **Picture Cue** at the top of ifferer purp ge shows, a glance, what the page is for.

Teacher Guide

• Information and tools for the teacher



Student Handout

• Reproducible worksheets and activities




Easy Marking[™] Answer Key

• Answers for student activities

EASY MARKING[™] ANSWER KEY

Marking students' worksheets is fast and easy with this **Answer Key**. Answers are listed in columns – just line up the column with its corresponding worksheet, as shown, and see how every question matches up with its answer!



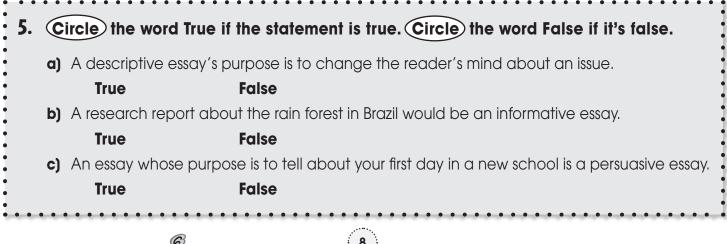
© CLASSROOM COMPLETE **PRESS**

Prewriting and Graphic Organizers

After You Read

Fill in the blanks in the following chart.

TYPE OF ESSAY	PURPOSE	KEY WORDS TO USE
1. Narrative		show, tell, review
2	When you write this essay your purpose is to convince people to agree with you about a specific issue. You should write about what you think or believe.	cetvince; prove; encourage; persuade
3. Informative		explain; inform
4	Mis is a subact those purpose is to describe or instray obmething, someone, or some place with enough detail to help the reader create a montal picture of what is being written about. When you write this kind of essay, your job is to paint a mental picture of the person, place, or thing for your readers.	describe, portray, picture



NAME:

Comprehension Quiz

- Identify each essay type by placing an I before each informative prompt, a P before each persuasive prompt, an N before each narrative prompt, and a D before each descriptive prompt.
 - a) write about the insects in Australia

After You Read

- **b)** write about the best birthday you ever had.
- c) write about why you believe there should be a three day school week.
- d) describe your favorite kind of ice cream
- e) should boys and girls go to separate schools
- f) What is your favorite time of year?
- g) If I Were an Astronaut
- h) Should your family move to a new
- i) The Causes of the Civil War
- j) The Story of Paul Bunyar, X d Baba the Blue Ox
- 5. Circle the d liectimes (escribing words

(escribing words) in each sentence below:

- a) Cass was we kinemer ugly, green coat. (2)
- **b)** I saw a shiny penny in the grass. (1)
- c) That was the best cake I ever ate! (1)
- d) Seven aliens tiptoed from the spaceship. (1)
- e) Trevor read twenty-two books last summer. (1)
- f) That is the worst game I've ever played. (1)
- g) Marie is a sad girl. (1)
- h) I love to brush my beautiful red hair! (2)

How to Write an Essay CCP1102-2





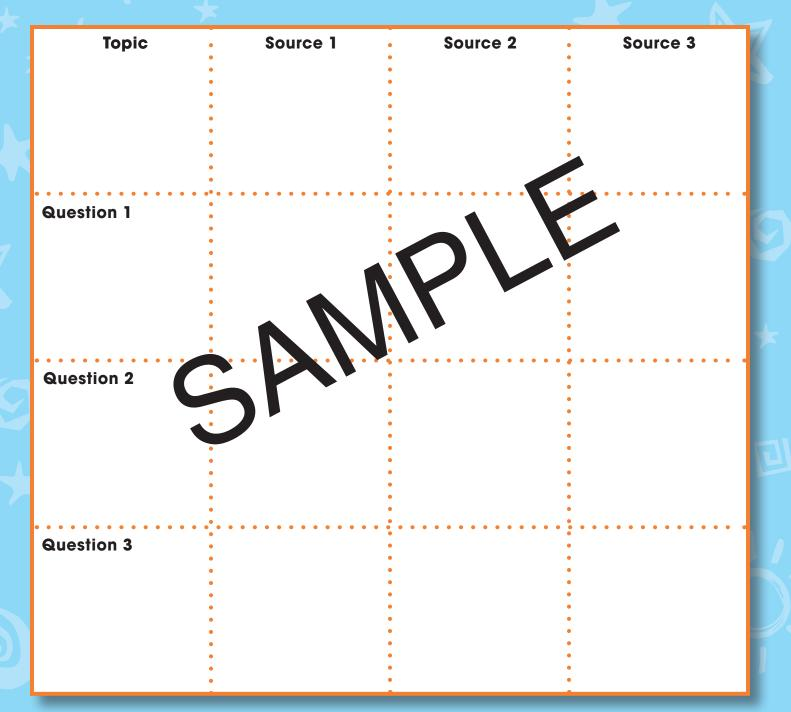


Gathering Grid

A gathering grid can help you organize information for a research report.

.

- Write your questions in the left hand column
- Write the title of your sources at the top of each column
- Write answers you find and note where you found them



21