

₩

Teacher Guide

Our resource has been created for ease of use by both **TEACHERS** and **STUDENTS** alike.

Introduction

ncrease sight word recognition, vocabulary and comprehension as you help your students identify sight words using real life pictures as an aid. Sight words are words that must become automatically recognized by the reader because they are often



not pronounced or spelled in regular ways; and because approximately 100 high-frequency words make up at least 50 percent of everything that we read as adults. As students begin to read and build their sight word knowledge, they will build a bank of known vocabulary words that will aid them in beginning to read and spell. Boxes are used to help students come to understand that they contain small, tall or hanging letter R words can be recognized by the shapes of their le as Reprod vrds, i cloze sentences, stories and . s. Thi reso ready-to-use information and activities f readers. It can be used in any location get reginn. rts program as a supplement to a balanced literacy pginem to strengthen children's reading, writing and think ng skills.

Words are best learned in context. It is best to introduce the activities in this book as they appear in your Shared Reading, Guided Reading, Writing and Words blocks. Highlight them as they are encountered in print sources every day. As the words are introduced, place them on your Word Wall to help students learn letters and words and become more independent readers and writers. Generally five words are introduced in a five-day week. The words are practiced and reinforced all week and placed on the Word Wall on Friday.

How Is Our Resource Organized?

Activities in language, reading comprehension and writing (in the form of reproducible worksheets) make up the majority of our resource. There are a variety of pages organized in the following sections: BOXED WORDS activities, MIXED UP WORDS activities, CLOZE activities, MATCH AND PRINT activities, SIGHT WORD STORY activities, and WRITING tasks. All are either a half-page or full page long.


It is not expected that all activities will be used, but are provided for variety and flexibility in the resource.

- Flash cards are provided to help build student recognition of words. Reproduce them, cut them apart and mount them on a sturdy back an diaminate. Make several sets in order to make games are "Concentration" and "Go Fish". Copies of flash card, could also be sent home to build student knowledge a standerstanding of picture words.
- Also provided are two suzzlesses word search and cross order fach of these sorksheets can be completed as indicidual a significant done in pairs.

otx Graphic Organizers are included to help develop udents' thinking and writing skills. The Assessment Rabric is a useful tool for evaluating students' responses to many of the activities in our resource. The Comprehension Quiz can be used for either a follow-up review or assessment at the completion of the unit.

EASY MARKING[™] ANSWER KEY

Marking students' worksheets is fast and easy with our **Answer Key**. Answers are listed in columns – just line up the column with its corresponding worksheet, as shown, and see how every question matches up with its answer!



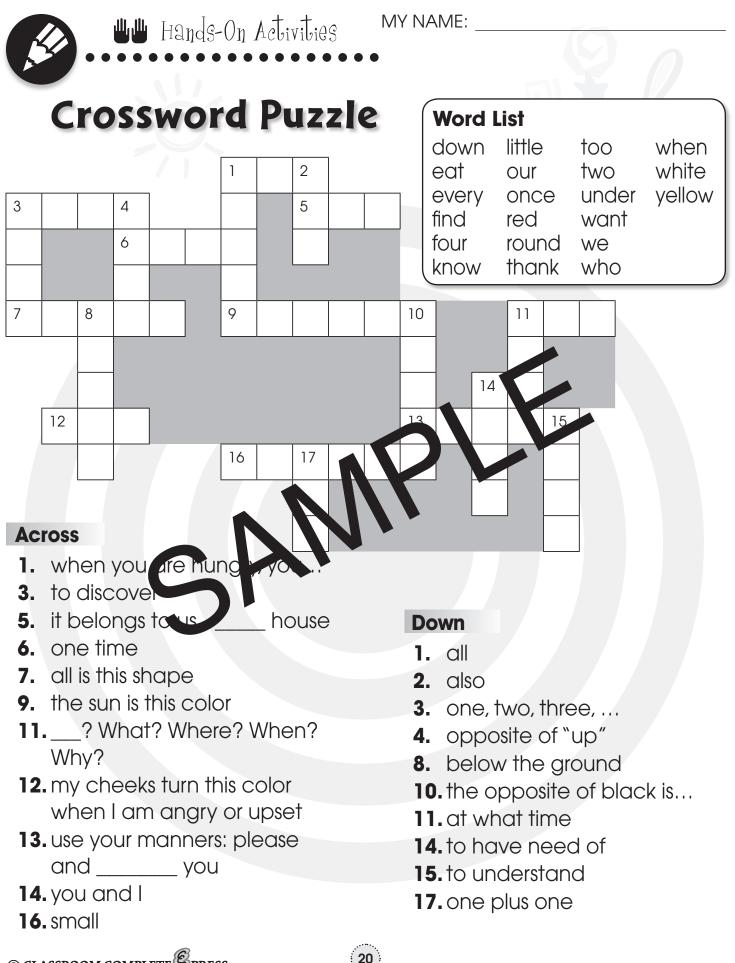


Pre-Kindergarten Match and Print Words Set

Examine the word box. Select the words that match the shape of the word. Write a letter from the word in each box until the boxes are all filled. Then print the word on the lines.

away	find	for	is	it	make	my	not	said	to
							C	-	
		0							

8




© CLASSROOM COMPLETE

Write the Room

.



Look around the classroom for sight words. Record ten of them on the lines below. Choose five and write them in sentences.



27