

Our resource has been created for ease of use by both **TEACHERS** and **STUDENTS** alike.

READ

Introduction



child's ability to read and comprehend the written word is his touchstone to success in school

and in life. The primary object of our Reading Comprehension guide is to teach the reading skills that are basic to reading fluency and

understanding in all subject areas and situations. Reading is the most essential communication skill in our society. For this reason, the author has given emphasis to many of the primary building blocks of reading acquisition, such as using context clues, determining main idea, and understanding inferences.

"Reading Comprehension" emphasize important concepts and appear throughout this series. Definitions of important terms and many opportunities to practice the sharebeing targen also make this book user-friendly and easy to rederstand. In addition, the objectives user mobils book are reductived using Bloom's Taxonomy of Learning to ensure educational appropriateness.

How Is Our Resource Organized?

STUDENT HANDOUTS

Reading passages and **activities** (*in the form of reproducible worksheets*) make up the majority of our resource. The reading passages present important grade-appropriate information and concepts related to the topic. Embedded in each passage are one or more questions that ensure students understand what they have read.

For each reading passage there are **BEFORE YOU READ** activities and **AFTER YOU READ** activities.

- The BEFORE YOU READ activities prepare students for reading by setting a purpose for reading. They stimulate background knowledge and experience, and guide students to make connections between what they know and what they will learn. Important concepts and vocabulary from the chapters are also presented.
- The AFTER YOU READ activities check students'

comprehension of the concepts presented in the reading passage and extend their learning. Students are asked to give thoughtful consideration of the reading passage through creative and evaluative short-answer questions, research, and extension activities.

Writing Tasks are included to further develop students' thinking skills and understanding of the concepts. The **Assessment Rubric** (*page 4*) is a useful tool for evaluating students' responses to many of the activities in our resource. The **Comprehension Quiz** (*page 48*) can be used for either a follow up review or assessment at the completion of the unit.

TD E C VES

is resource contains these main types of pages, each with ff and purport and use. A **Picture Cue** at the top of upage shows, at a glance, what the page is for.

Teacher Guide

• Information and tools for the teacher

Student Handout


Reproducible worksheets and activities



- Easy Marking[™] Answer Key
- Answers for student activities

EASY MARKING[™] ANSWER KEY

Marking students' worksheets is fast and easy with this **Answer Key**. Answers are listed in columns – just line up the column with its corresponding worksheet, as shown, and see how every question matches up with its answer!







Using Graphic Organizers to Draw Conclusions

After You Read

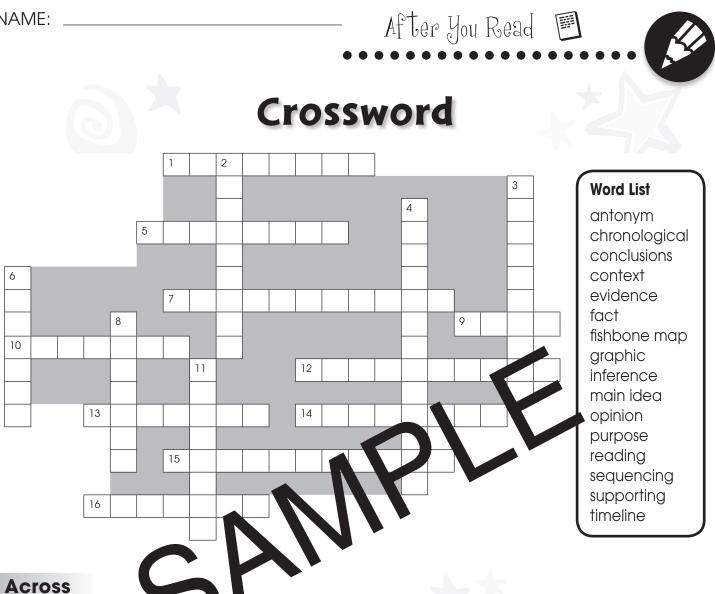
1. Read the following passage and complete each of the graphic organizers.

Bison or buffalo are members of the cattle family. At one time, huge herds of buffalo roamed the Great Plains. They furnished the Plains Natives with food, clothes, and shelter. These Native Americans did not waste any part of the buffalo. They ate the meat and made clothes and tents from the hides and fur. They also carved buffalo horns into tools. The Natives of the Great Plains had great respect for the buffalo.

FACT	FACT	FACT	FACT
)		
CONCLUSION			

8

Reading Comprehension CCP1116-6

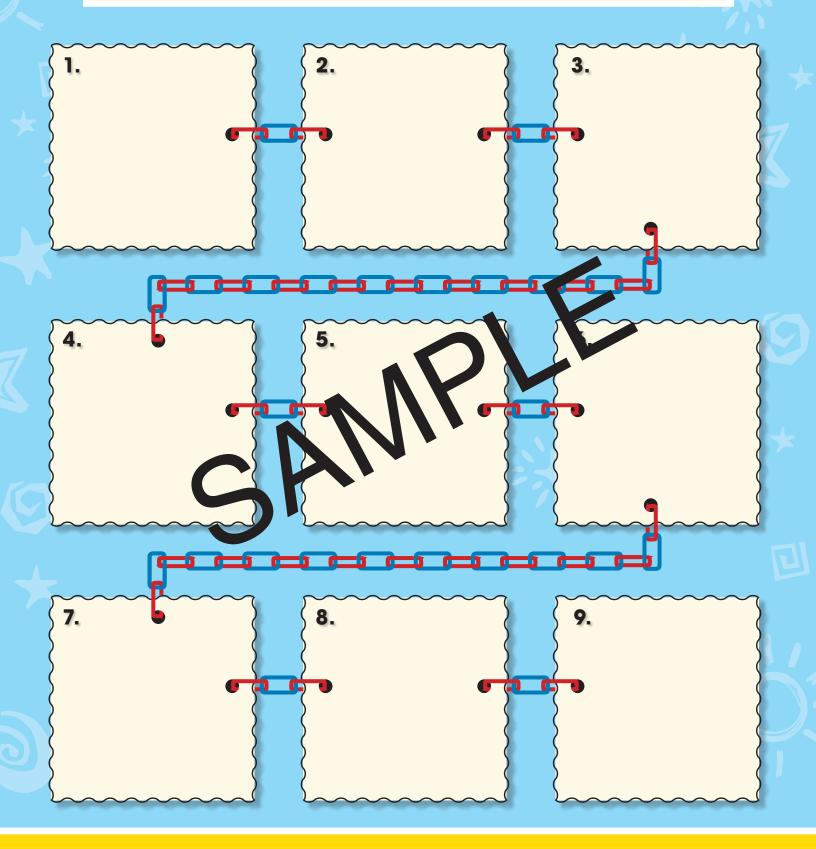


- The facts about something (proof) 1.
- A graphic organizer mat displays 5. events or dates in the order that they happened.
- 7. Drawing_
- Something that is always true 9.
- 10. The main reason you read a selection
- 12. _____ details
- 13. _____ Comprehension
- 14. The most important part of a reading Selection
- 15. A graphic organizer shaped like a fish (2 words)
- 16. A word that means the opposite of another word

Down

- 2. Using clues from the text and your own knowledge and experience to figure out what the author is trying to say.
- 3. Putting events or actions in the order they occurred.
- The order in which something happens 4.
- 6. _____ Organizers
- Clues (a reading comprehension 8. skill)
- 11. What someone thinks or believes

Nine Event Sequence Chain



18