Teacher Guide

Our resource has been created for ease of use by both **TEACHERS** and **STUDENTS** alike.

Introduction

ur resource provides ready-to-use worksheet activities for students in third through fifth

grade. Our resource meets the geometry concepts addressed by the NCTM and encourages the students to learn and review the concepts in unique ways. Our resource

can be used with the whole class, small group, or as independent work. The activities vary in difficulty and content and enables teachers and students to have a variety of teaching and learning opportunities. Include in our resource are activities on two- and threedimensional shapes, volume and area, transfe shapes, and coordinating points. Visual models concrete examples are provided to as: visual l Teachers may also use manipulative node. such as pattern blocks, to asser kinesthetic presenting the exercises in this book.

How Is Our Resource Organized?

STUDENT HANDOUTS

Reproducible task sheets and drill sheets make up the majority of our resource.

The **task sheets** contain challenging problem-solving tasks, many centered around 'real-world' ideas or problems, which push the boundaries of critical thought and demonstrate to students why mathematics is important and applicable in the real world. It is not expected that all activities will be used, but are offered for variety and flexibility in teaching and assessment. Many of the task sheet problems offer space for reflection, and opportunity for the appropriate use of technology, as encouraged by the NCTM's Principles & Standards for School Mathematics.

The **drill sheets** are provided to help students with their procedural proficiency skills, as emphasized by the NCTM's Curriculum Focal Points.

🕒 Before You Teach

The NCTM Content Standards Assessment Rubric

(*page 4*) is a useful tool for evaluating work in many of the activities in our resource. The **Reviews** (pages 24-26) are divided by grade and can be used for a follow-up review or assessment at the completion of the unit.

PICTURE CUES

main types of pages, each with This resource contains t a different p pose and u A **Picture Cue** at the top of , at a gland mat the page is for.

leacher • Information and tools for the teacher

Student Handout

• Reproducible worksheets and activities




Easy Marking[™] Answer Key

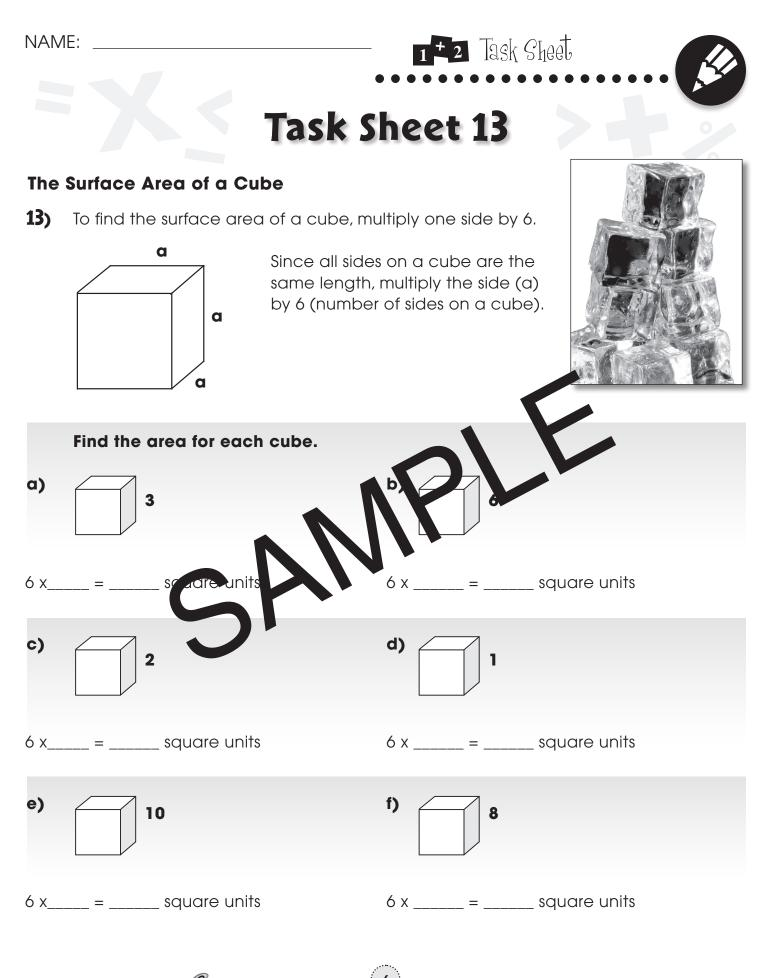
Answers for student activities

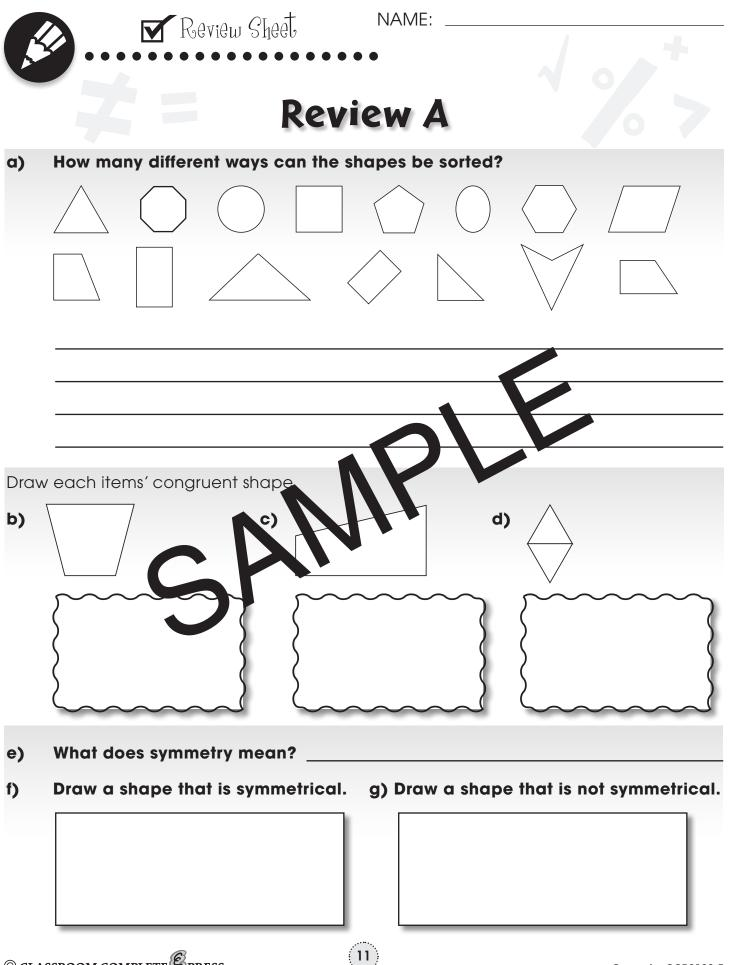
EASY MARKING™ ANSWER KEY

Marking students' worksheets is fast and easy with this **Answer Key**. Answers are listed in columns – just line up the column with its corresponding worksheet, as shown, and see how every question matches up with its answer!

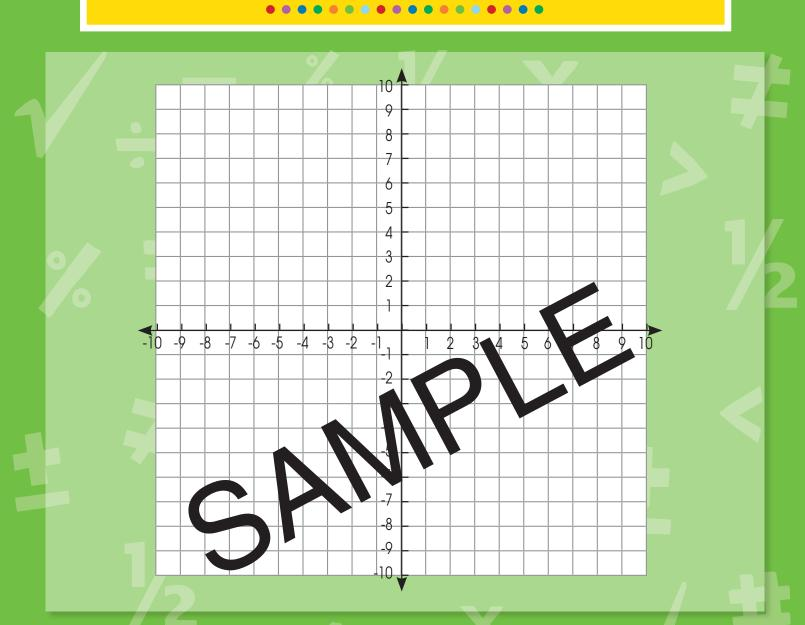


© CLASSROOM COMPLETE **PRESS**





Coordinate System



Plot the following coordinates. Connect each dot in order.

Α	-2,2
В	0,9
С	2,2
D	9,2
E	4,-2

F	6,-9
G	0,-5
н	-6,-9
I	-4,-2
J	-9,2

17